

COMPETITION SCHEDULE AND CONDITIONS

GEMKHANA 2024 – COMPETITION SCHEDULE AND CONDITIONS GENERAL CONDITIONS

- This is a Level 3 Competition and will be judged in accordance with the rules and definitions of the *Competitor & Judging Manual for Lapidary and Allied Competitions Issue no. 8 April 2015.* (referred to in this Schedule as the Manual), unless otherwise stated in this Schedule.
- 2. All competitors are advised to familiarise themselves with all the "Conditions for Competitors" in the Manual (particularly pages 5 to 13)
- 3. Competitors should be aware of, or check their eligibility to enter a Novice or Intermediate Division either by: -
 - Reading Section B4 of the manual (pages 6 & 7) relating to Competition Divisions, or by
 - checking the updated results list on the AFLACA website (http://aflaca.org.au)
- 4. Enquiries, correspondence and ALL POSTAL ENTRIES relating to this Competition should be directed to:

Kathy Selwood P.O. Box 188 Orange NSW 2800

Phone enquiries to Kathy Selwood: 0437 917 074 or Barbara Try 0417676435

- 5. Maximum number of entries allowed is two (2) per person per section except for Showcase Sections where only one entry per person is allowed.
- 6. It is the Competitor's responsibility to ensure that their entries are entered in the correct section and that the sections are correctly marked on the Entry Form. If in doubt ring the Competition Committee.
 - However, the Competition Committee may transfer an entry into another section if they are of the opinion that it has obviously been enter in the incorrect section.
- 7. Entry Fees: \$1.00 per entry for the first 10 entries, thereafter free.

 (Payable by cheque or money order to Gem & Lapidary Council of NSW Inc)
- 8. All entries not being collected in person at the GEMKHANA must be accompanied by the **cost of return** post or **pre-paid post bag** included with the entry form (see Page 13).
- 9. While every care will be taken, the GEMKHANA 2025 Committee will not accept any responsibility for the loss or damage of any entries or exhibits that may occur in transit or whilst in the possession of the GEMKHANA 2025 committee.
- 10. Competitors and exhibitors are responsible for the insurance of their entries or exhibits while in transit, and whilst in the possession of the GEMKHANA 2025 Committee.

11. How to enter the Competition – Sections 1 to 4, 8 to 13 and 18 to 26

- a. Package up your entries to cushion them from damage whilst in transit also see SC3.
- b. Fill out an official entry form see page 13 of this Schedule.
- c. If you want acknowledgement of receipt of your entries, include a stamped, self-addressed envelope.
- d. Organise a cheque or money order payable to the Gem & Lapidary Council of NSW Inc for the entry fees (and return express postage if you are not collecting the entries in person at the GEMKHANA.
- e. Submit your Entries + Entry Form + All fees to the Competition Committee. This can either be: -
 - By Express post to Kathy Selwood
 P.O. Box 188 Orange
 NSW 2800

They must be received by Friday 15th August 2025

NOTE that late entries will not be eligible for competition and will be returned.

12. How to Enter the Competition – Sections 5, 16, 17, 29, 32, 34 and showcases

- Send your Entry Form and All Entry Fees to <u>arrive by Friday 15th August 2025</u> to:-Kathy Selwood
 P.O. Box 188 Orange
 NSW 2800
- b. Hand deliver the entries to the Competition committee in the Competition Hall <u>at the</u> <u>GEMKHANA 2025 VENUE</u> between 1pm and 5pm on Friday 12th September 2025
- c. Note that entries in Sections 29, 32 & 34 must be set up and ready in the Exhibition Hall by **5.00pm Friday 12th September 2024**

13. Judging, Judging Sheets and Entry Pickup

- a. Entries in Sections 1 to 4, 8 to 13, 18 to 26 will be judged prior to the GEMKHANA.
- b. Entries in Sections 5, 16, 17, 29, 32, and 34 will be judged at the GEMKHANA.
- c. Judging Sheets may be collected from the Competition Office between 10am and 12 noon on **Sunday 14**th **September 2025**
- d. Entries may be collected between 6pm and 7pm on Sunday 14th September 2025
- e. Entries not collected will be returned to the competitor in the manner specified on the entry form together with the applicable judging sheets.

14 SPECIAL CONDITIONS (SC)

SCI – Sizes and Tolerances

Where an entry does not conform to the size conditions in this Schedule or the Manual it will be ruled ineligible and not judged. Refer to section definitions in the Schedule and the Manual for allowable tolerances.

SC2 - Carving (Section 5)

Each entry must have a label which best describes the exhibit for the viewer's interest including the material used. These labels will not be judged.

SC3 - Facet Entries (Section 8 to 11)

- a. All chosen designs have either been previously used in competitions or have been successfully test cut using instructions given
- b. **ALL** Facets are **FLAT**, any entry with Concave or Curved facets (except Section 8A continuous girdle) will be disqualified and will NOT be judged.
- c. <u>Minimum size</u> is 6mm measured across shortest axis of outline shape at the girdle, or as indicated on design sheet.
- d. Each faceted stone must be entered in a display box and this box must contain a label which contains only the following details:
 - Section Number
 - Material used
 - Colour of material
 - Size

SC4 - <u>Tumbled Stones (Section 12A)</u>

Please read page 19 (D2.2) and page 55 (D12.1) of the Manual for definition of this section.

SC5 – Jewellery (Sections 18 – 26)

Competitors should carefully read Part E of the Manual in relation to all Jewellery Sections.

15 TROPHIES AND MEDALLIONS

- 1. Medallions and prize cards will be awarded for 1st, 2nd, and 3rd placed entries. Highly Commended will receive a prize card only.
- 2. At the Committee's discretion, where there are insufficient entries in a Novice or Intermediate Sections, a Special Award May be nominated and such an award will not exclude a competitor from entering the same section in future competitions.
- 3. To be eligible in winning a 'Dick Moppett Trophy: in faceting, entries must achieve a minimum of 70 points for Novice and 90 points for Open.
- 4. Annual Trophies may be awarded in the following categories: -

SPECIAL ONE-OFF TROPHIES

Donated by Gem & Lapidary Council of NSW

Section N-1A.3 Novice Standard Cabochon -C/S-Highest Score Section O-13.1 Open Polished Face-Flat Surface-Highest Score Section N-19A.2 Novice Cast Jewellery not intended to include Lapidary, Fossil or Mineral Item/s-Highest Score

THE JOAN BALL TROPHIES

Section O-26B.1 Open Enamelled Jewellery without Mount
-Highest Score
Section O-17.1 Open Novelty Gemcraft-Highest Score

THE ALAN COULTON TROPHY

Section O-20A.1 Open Cast Jewellery using Natural Objects as Patterns -Highest Score

5. Perpetual Trophies may be awarded for the following:-

THE BORIS NOVIC TROPHY

Section 0-2A.1 The competitor with the highest score in Section O-2A.1 Double Standard Cabochon – C/S

THE DICK MOPPETT TROPHY – NOVICE

Sections N-8A.3 & N-9A.3 For the Novice competitor with the highest aggregate point for two (2) faceted stones - one shall be **STANDARD BRILLIANT** and the other a **STANDARD STEP CUT**. Note that each entry must achieve a minimum standard of **70 points**.

THE DICK MOPPETT TROPHY – OPEN

Sections O-8A.1 & O-9A.1 For the Open Competitor with the highest aggregate points for two (2) faceted stones – one shall be **STANDARD BRILLIANT** and the other a **STANDARD STEP CUT**. Note that each entry must achieve a minimum standard of **90 points**.

THE ARTHUR ROFFEY TROPHY for "BEST MINERAL IN SHOW"

(As selected by the donor)

THE FRANK LANDER TROPHY for MOST SUCCESSFUL COMPETITOR

Points are awarded as:- 1^{st} place -6 points 2^{nd} place -4 points 3^{rd} place -2 points . Highly Commended = 1 point. Special Award -6 points

THE FRANK HALL TROPHY for MOST SUCCESSFUL CLUB

Points awarded as:- 1^{st} place -6 points, 2^{nd} place -4 points, 3^{rd} place -2 points. Highly commended -1-point, Special award -6 points. Entries within 75% of the winning entry's score -1 point.

GEMKHANA 2025 – COMPEITION SCHEDULE AND CONDITIONS

Judging will be in accordance with the AFLACA Competition and Judging Manual Issue No. 8

O= Open I = Intermediate N = Novice J = Junior TR = Trophy

C/S = Craftsmanship A/A = Aesthetic Appeal SC = Special Condition Applies

Standard Cabochon – Must not pass through a 15mm hole (SCI)

O-1A.1	Standard Cabochon	C/S –	Any Material	
I-IA.2	Standard Cabochon	C/S –	Any Material	
N-IA.3	Standard Cabochon	C/S -	Any Material	TR
J-IA.4	Standard Cabochon	C/S -	Any Material	
O-1A.5	Standard Cabochon	A/A	Petrified Wood	
I-1A.6	Standard Cabochon	A/A	Petrified Wood	
N-1A.7	Standard Cabochon	A/A	Petrified Wood	
J-1A.8	Standard Cabochon	A/A	Petrified Wood	

Fancy Cabochon – Minimum Dimension to be not less than 30mm on the longest Dimension across the outline shape (SCI)

O-IB.1	Fancy Cabochon	C/S – Any Material
I-IB.2	Fancy Cabochon	C/S – Any Material
N-IB.3	Fancy Cabochon	C/S – Any Material
J-IB.4	Fancy Cabochon	C/S – Any Material
O-IB.5	Fancy Cabochon	A/A – Mookaite
I-IB.6	Fancy Cabochon	A/A – Mookaite
N-IB.7	Fancy Cabochon	A/A – Mookaite
J-1B.8	Fancy Cabochon	A/A – Any Material

Double Standard Cabochon - must not pass through a 15mm hole (SCI)

O-2A.1	Double Standard Cabochon	C/S – Agate	TR
I-2A.2	Double Standard Cabochon	C/S – Agate	
N-2A.3	Double Standard Cabochon	C/S – Agate	

Double Fancy Cabochon – Must not pass through a 15 mm hole (SCI)

O-2B.1	Double Fancy Cabochon	C/S – Any Material
I-2B.2	Double Fancy Cabochon	C/S – Any Material
N-2B.3	Double Fancy Cabochon	C/S – Any Material

<u>Freeform – Must not pass through 15mm hole (SCI)</u>

0-3.1	Freeform	C/S – Any Material
I-3.2	Freeform	C/S – Any Material
N-3.3	Freeform	C/S – Any Material
J-3.4	Freeform	C/S – Any Material

Freeform – Must not pass through 10mm hole (SCI)

0-3.5	Freeform	C/S – Opal Solid
N-3.6	Freeform	C/S – Opal Solid

Opal Doublets- Must not pass through 10mm hole (SCI)

O-4A Opal Doublet – Flat Top O-4B Opal Doublet – Domed Top

<u>Carving – Hardness under 4 – Minimum size 50mm on the longest dimension</u> (<u>excluding base or mount</u>) – <u>Maximum size 300mm (including base of mount)</u> (<u>SCI and SC2</u>)

O-5A.1 Carving – 3 dimensional N-5A.2 Carving – 3 dimensional

<u>Carving – Any Hardness – Minimum size 50mm on the longest dimension</u> (<u>excluding base or mount</u>) <u>Maximum size 300mm (including base or mount</u>) (<u>SC1 and SC2</u>)

O-5B.1 Carving – in relief N-5B.2 Carving – in relief

<u>Carving – any hardness – minimum size 50 mm on the longest dimension</u> <u>(excluding base or mount) – maximum size 300mm (including base or mount)</u> (SCI and SC2)

O-5E.1 Carving not otherwise specified in Groups 5A to 5D N-5E.2 Carving not otherwise specified in Groups 5A to 5D

<u>Facet Cuts – Minimum size 6mm on shortest axis of outline shape – Groups 8, 9, 10 and 11 – (SC1 and SC3)</u>

O-8A.1 I-8A.2 N-8A.3 Standard Round Brilliant with Continuous Girdle Coloured Quartz TR

O-9A.1 I-9A.2 N-9A.3 Standard Oblong Step Cut with Cut corners Coloured MM Corundum TR

0-10.1	Modified Standard Cut – Hexstar	Coloured Cubic Zirconia
I-10.2	Modified Standard Cut – Tribble	Coloured MM Corundum
N-10.3	Modified Standard Cut – Bumblebee	Golden Yellow Cubic Zirconia
0-11.1	Fancy Cut – A Girl's Best Friend	Coloured MM Corundum
I-11.2	Fancy Cut – 12 main Brilliant No	Coloured MM Corundum
N-11.3	Fancy Cut – Winter Rose	Coloured Cubic Zirconia

<u>Tumbled Stones – must not be able to pass through a 15mm diameter</u> <u>hole (SC4)</u>

0-12A.1	Tumbled Stones – Preformed Shape	Group of 3- different materials
N-12A.2	Tumbled Stones – Preformed Shape	Group of 3 – Any material
O-12B.1	Tumbled Stones- Natural Shape	Group of 3- Any material
N-12B.2	Tumbled Stones- Natural Shape	Group of 3- Any Material

<u>Polished Face – Minimum size 50mm across shortest axis – Maximum size</u> <u>300mm on any dimension</u>

0-13.1	Polished Flat Surface	C/S	TR
N-13.2	Polished Flat Surface	C/S	
J-13.3	Polished Flat Surface	C/S	
0-14.1	Polished Curved Surface	A/A	
N-14.2	Polished Curved Surface	A/A	
J-14.3	Polished Curved Surface	A/A	

Gem Trees - must fit in 300mm cube but must not fit in a 150mm cube (SC1)

O-16.1	Gem Tree
N-16.2	Gem Tree

Novelty Gemcraft – Minimum size 50mm on the longest dimension excluding base (SC1)

O-17.1	Novelty Gem craft	TR
N-17.2	Novelty Gem craft	

Hand Fabricated and Wire Wrapped Jewellery (SC5)

O-18A.1	Hand Fabricated Jewellery NOT intended to include Lapidary, Fossil or Mineral Specimen (s)	
I-18A.2	Hand Fabricated Jewellery – NOT intended to include Lapidary, Fossil or Mineral Specimen (s)	
N-18A.3	Hand Fabricated Jewellery – NOT intended to include Lapidary, Fossil or Mineral Specimen (s)	
O-18B.1	Hand Fabricated Jewellery WITH lapidary Item (s) cut and set by entrant	
18B.2	Hand Fabricated Jewellery – WITH lapidary item(s) cut and set by entrant	N-
18B.3	Hand Fabricated Jewellery – WITH lapidary item(s) cut and set by entrant	
O-18D.1	Hand Fabricated Jewellery WITH Commercial Lapidary Item (s) set by entrant	
N-18D.2	Hand Fabricated Jewellery – WITH Commercial Lapidary item (s) set by entrant.	
O-18E.1	Wire Wrapped Jewellery- WITH Lapidary, Fossil or Mineral Items(s) prepar set by entrant	ed/
N-18E.2	Wire Wrapped Jewellery WITH Lapidary. Fossil or Mineral Item (s) prepare set by entrant	ed/

<u>Cast Jewellery – using Patterns, mould or Dies MADE BY ENTRANT (SC5)</u>

O-19A.1	Cast Jewellery	NOT intended to include Lapidary Fossil or Mineral Item(s)
N-19A.2	Cast Jewellery	NOT intended to include Lapidary Fossil or Mineral Item(s) TR

Metal Clay Jewellery – using Patterns, Moulds or Dies MADE BY ENTRANT(SC5)

O-19E.1 Metal Clay Jewellery **NOT** intended to include Lapidary, Fossil or Mineral Item(s) N-19E.2 Metal Clay Jewellery **NOT** intended to include Lapidary Fossil or Mineral Item(s)

<u>Cast Jewellery – using Natural Objects as Patterns (SC5)</u>

O-20A.1	Cast Jewellery	NOT intended to include Lapidary Fossil or Mineral Item(s)	TR
N-20A.2	Cast Jewellery	NOT intended to include Lapidary Fossil or Mineral Item(s)	

Metal Clay Jewellery – using natural Object as Patterns (SC5)

O-20E.1	Metal Clay Jewellery NOT intended to include lapidary, fossils or minerals
N-20E.2	Metal Clay Jewellery NOT intended to include lapidary, fossils or minerals

<u>Cast Jewellery – using Commercial Wax Models or Patterns (SC5)</u>

O-21A.1	Cast Jewellery	NOT intended to include Lapidary Fossil or Mineral Item(s)
N-21A.2	Cast Jewellery	NOT intended to include Lapidary Fossil or Mineral Item(s)

Metal Clay Jewellery – using Commercial Wax Models or Patterns (SC5)

O-21G.1	Metal Clay Jewellery WITH Commercial Lapidary Item(s) set by Entrant
N-21G.2	Metal Clay Jewellery WITH Commercial Lapidary Item(s) set by Entrant

Combined Jewellery – with Lapidary Items cut and set by Entrant (SC5)

O-23B.1 Combined Jewellery **WITH** lapidary items cut & set by Entrant

Enamelled Jewellery in Hand Fabricated Setting (SC5)

O-24A.1	Enamelled Jewellery in hand fabricated setting
N-24A.2	Enamelled Jewellery in hand fabricated setting

Commercial Mount Jewellery (SC5)

O-25.1	Commercial Mount Jewellery WITH Lapidary item(s) cut and set by entrant
I-25.2	Commercial Mount Jewellery WITH Lapidary item(s) cut and set by entrant
N-25.3	Commercial Mount Jewellery WITH Lapidary item(s) cut and set by entrant

Enamelling Sections (SC5)

O-26A.1	Enamelled Jewellery in Commercial Mount	
N-26A.2	Enamelled Jewellery in Commercial Mount	
0-26B.1	Enamelled Jewellery without Mount	TR
N-26B.2	Enamelled Jewellery without Mount	
O-26C.1	Enamelling – non-Jewellery	
N-26C.2	Enamelling – non-Jewellery	

Showcases

O-29B.1 Showcase General – LIT

<u>Fossils</u>

O-32A.1 N-32A.2	Fossils Non-Display – Fossils Non-Display	- Any Locality Any locality
O-32B.1	Fossils Non-Display	Group of 3
N-32B.2	Fossils Non-Display	Group of 3

<u>Minerals</u>

O-34A.1	Mineral Non-Display	Single Specimen	Any Locality	Cabinet Size
N-34A.2	Mineral Non-Display	Single Specimen	Any Locality	Cabinet Size
O-34A-3	Mineral Non-Display	Single Specimen	Any Locality	Miniature
N.34A.4	Mineral Non-Display	Single Specimen	Any Locality	Miniature
O-34B.1	Mineral Non -Display	Group of Three	Any Locality	Thumbnail
N-34B.2	Mineral Non -Display	Group of Three	Any Locality	Thumbnail

GEMKHANA 2025 OFFICIAL COMPETITION FORM

Mail to: Kathy Selwood

PO Box 188, Orange NSW 2800

Postal Entries: All Entry Forms and fees- must be RECEIVED BY THE COMMITTEE by Friday 15 th August 2025 <u>lub</u>
COMPETITOR DETAILS Name:
Email:
Address
State: Postcode Personal Contact No
Full Club Details:
For Juniors Only, Date of Birth:/(NB: Must be under 16 at 15 th August 2025)
ENTRY SUMMARY AND FEES (Cheques made payable to Gem and Lapidary Council of NSW Inc)
No of Entries: Are entries to be returned by mail? (Circle) Yes/No
Entry Fees-\$1.00 per entry for first ten entries, thereafter free Amount \$
Return Postage- Registered \$
Total Amount Enclosed \$
Signature of Competitor:

				day 15/08/2		I I		lo .: I	
Section No	Entries	Section No	Entries	Section No	Entries	Section No	Entries	Section No	Entries
	(1or2)		(1or2)		(1or2)		(1or2)		(1or2)
O-1A.1		I-1A.2		N-1A.3		J-1A.4		O-1A.5	
I-1A.6		N-1A.7		J-1A.8		O-1B.1		I-1B.2	
N-1B.3		J-1B.4		O-1B.5		I-1B.6		N-1B.7	
J-1B.8		O-2A.1		I-2A.2		N-2A.3		O-2B.1	
I-2B.2	•	N-2B.3	•	0-3.1	•	I-3.2	•	N-3.3	
J-3.4		O-3.5		N-3.6		O-4A		O-4B	
O-8A.1		I-8A.2		N-8A.3		O-9A.1		I-9A.2	
N-9A.3		O-10.1		I-10.2		N-10.3		O-11.1	
I-11.2		N-11.3							
O-12A.1		N-12A.2		O-12B.1		N-12B.2			
0.13.1		N-13.2		J-13.3		0-14.1		N-14.2	
J-14.3		O-18A.1		I-18A.2		N-18A.3		O-18B.1	
I-18B.2		N-18B.3		O-18D.1		N-18D.2		O-18E.1	
N-18E.2		O-19A.1		N-19A.2		O-19E.1		N-19E.2	
O-20A.1		N-20A.2		O-20E.1		N-20E.2		O-21A.1	
N-21A.2		0-21G.1		N-21G.2		O-23B.1		O-24A.1	
N-24A.2		0-25.1		I-25.2		N-25.3		O-26A.1	
N-26A.2		O-26B.1		N-26B.2		O-26C.1		N-26C.2	

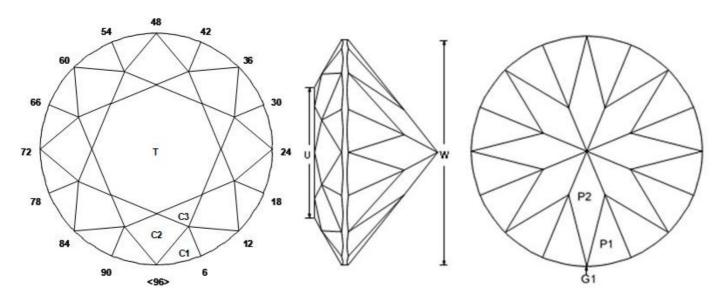
ENTRIES	ENTRIES BY SECTIONS- Delivered and Setup by Entrant at GEMKHANA (Friday 12/09/25)								
Section No	Entries 1or2	Section No	Entries 1or2	Section No	Entries 1or2	Section No	Entries 1or2	Section No	Entries 1or2
O-5A.1		N-5A.2		O-5B.1		N-5B.2		O-5E.1	
N-5E.2		0-16.1		N-16.2		0-17.1		N-17.2	
O-29B.1		O-32A.1		N-32A.2		O-32B.1		N-32B.2	
O-34A.1		N-34A.2		O-34A.3		N-34A.4		O-34B.1	
N-34B.2									

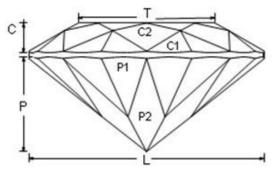
Section: O-8A.1, I-8A.2, N-8A.3, Standard Round Brilliant with Continuous Girdle

Material: Any Coloured Quartz

Facets: 57 + 1 girdle = 58 (Crown = 33 Pavilion = 24)

Meets: 41 (Crown = 24 Pavilion = 17)





Standard Brilliant with Continuous Girdle

Angles for R.I. = 1.54 57 + 1 girdle = 58 facets 8-fold, mirror-image symmetry 96 index L/W = 1.000 T/W = 0.602 U/W = 0.602 P/W = 0.435 C/W = 0.139 Vol. /W³ = 0.206

PAVILION

P1 43.00° 03-09-15-21-27-33-39-45- Cut to TCP 51-57-63-69-75-81-87-93

G1 90.00° Rolled Girdle Set size

P2 41.00° 96-12-24-36-48-60-72-84 Form PCP, meet P1, G1

CROWN

C1 42.00° 03-09-15-21-27-33-39-45- Set girdle thickness 51-57-63-69-75-81-87-93

C2 35.00° 96-12-24-36-48-60-72-84 Cut to meet C1, G1

C3 20.00° 06-18-30-42-54-66-78-90 Cut to meet C1, C2

T 0.00° Table Cut to meet C2, C3

60

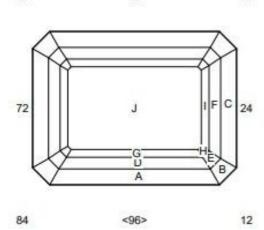
Section: O-9A.1, I-9A.2, N-9A.3, Oblong Step Cut with Cut Corners L/W 1.333

Material: Any Coloured MM Corundum

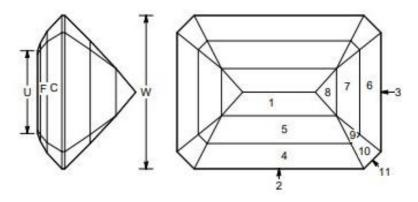
Facets: 45 + 8 girdles = 53 (Crown = 25 Pavilion = 20)

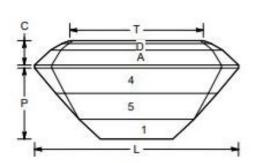
36

Meets: 44 (Crown = 24 Pavilion = 20)



48





Standard Oblong Step Cut with Cut Corners

Angles for R.I. = 1.760 45 + 8 girdles = 53 facets 2-fold, mirror-image symmetry 96 index L/W = 1.333 T/W = 0.873 U/W = 0.540 P/W = 0.463 C/W = 0.159 Vol./W³ = 0.427

PAVI	LION			CRO	WN		
1	40.00°	96-48	Set culet edge	A	43.00°	96-48	Set girdle thickness
2	90.00°	96-48	Set width	В	40.00°	12-36-60-84	Level *
3	90.00°	24-72	Set length	C	43.00°	24-72	Level
4	45.00°	96-48	Set girdle edge	D	30.00°	96-48	Estimate
5	43.00°	96-48	Estimate, vary angle **	E	26.00°	12-36-60-84	Level *
6	50.00°	24-72	Level *	F	30.00°	24-72	Level
7	48.00°	24-72	Level *	G	20.00°	96-48	Estimate
8	43.00°	24-72	Level *	H	18.00°	12-36-60-84	Level *
9	41.00°	12-36-60-84	Meet1-5, 7-8 *	1	20.00°	24-72	Level
10	43.00°	12-36-60-84	Meet 4-5-9, 6-7-9 *	J	0.00°	Table	Estimate
11	90.00°	12-36-60-84	Meet 2-4-10, 3-6-10				

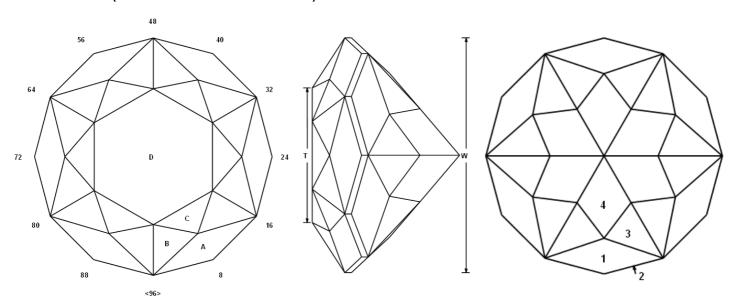
- * Pav.end angles raised. Corner angles lowered.
- * Cr. corner angles lowered.
- ** Vary angle to acheive apprximate equal thirds

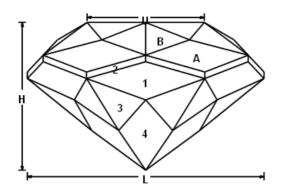
Section: O-10.1 Hexstar 1.

Material: Any Coloured Cubic Zirconia

Facets: 49 + 12 girdles = 61 (Crown = 25 Pavilion = 24)

Meets: 37 (Crown = 18 Pavilion = 19)





PAVILION						
1	47.00°	96-16-32-48-64-80				
2	90.00°	04-12-20-28-36-44-				
		52-60-68-76-84-92				
3	42.00°	01-15-17-31-33-47-				
		49-63-65-79-81-95				
4	40.50°	96-16-32-48-64-80				
CRC	OWN					
Α	47.00°	08-24-40-56-72-88				
В	35.00°	06-10-22-26-38-42-				
		54-58-70-74-86-90				
С	30.49°	08-24-40-56-72-88				
D	0.00°	Table				
_						

HEXSTAR 1. (100.GEM)

By Evan A Williams
Australian Facet Designs Vol 4 Pg 26
Angles for R.I. = 2.160
49 + 12 girdles = 61 facets
6-fold, mirror-image symmetry
96 index
L/W = 1.000 T/W = 0.573 U/W = 0.497
H/W = 0.626
Vol./W³ = 0.218

Cut to meet at 1, 2
Cut to meet at 1, 3 & form PCP
Cut to set girdle width Cut to meet at A, 2
Cut to meet at A, B Cut to meet at B, C

Cut to TCP

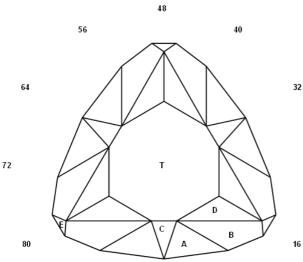
Cut outline & size

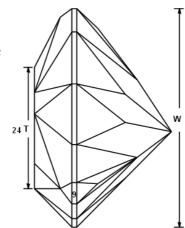
Section: I-10.2 13.063 Tribble: A Triangular Brilliant

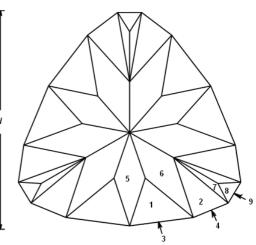
Material: Any Coloured MM Corundum

Facets: 55 + 15 girdles = 70 (Crown = 25 Pavilion = 30)

Meets: 43 (Crown = 24 Pavilion = 19)







13.063 TRIBBLE: A Triangular Brilliant

by Robert Strickland

Angles for R.I. = 1.760

55 + 15 girdles = 70 facets

3-fold, mirror-image symmetry

96 index

L/W = 1.032 T/W = 0.553 U/W = 0.508

girdle

P/W = 0.430 C/W = 0.171

 $Vol./W^3 = 0.206$

PAVILION

1	46.00°	02-30-34-62-66-94	Cut to TCP
2	43.00°	06-26-38-58-70-90	Meet TCP of 1
3	90.00°	02-30-34-62-66-94	Cut to final size
4	90.00°	06-26-38-58-70-90	Meet 1-2-3 level
5	44.50°	96-32-64	Meet 1-1-3-3
6	42.96°	04-28-36-60-68-92	Meet culet 2-3-4

7 42.10° 07-25-39-57-71-89 Meet 2-2-6-6. Sensitive to angle!

8 47.00° 16-48-80 Meet 2-7-4 9 90.00° 16-48-80 Meet 2-7-4-8

CROWN

A 45.50° 02-30-34-62-66-94 Leave some girdle
B 38.00° 06-26-38-58-70-90 Level girdle
C 44.00° 96-32-64 Meet 3-3-A-A
D 30.94° 08-24-40-56-72-88 Meet A-B-C

E 52.20° 16-48-80 Adjust to meet B-B-D-D and girdle

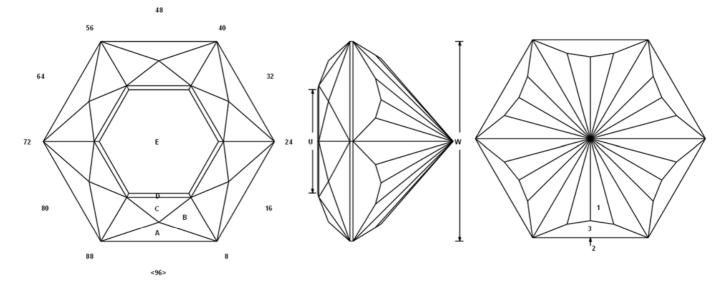
T 0.00° Table Meet A-B-C-D

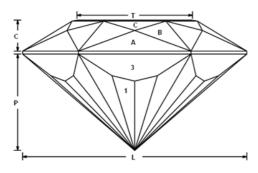
Section: N-10.3 Bumblebee

Material: Golden Yellow Cubic Zirconia

Facets: 61 + 6 girdles = 67 (Crown = 31 Pavilion = 30)

Meets: 25 (Crown = 18 Pavilion = 7)





Bumblebee

Marco Voltolini
Angles for R.I. = 2.16
61 + 6 girdles = 67 facets
6-fold, mirror-image symmetry
96 index
L/W = 1.155 T/W = 0.596 U/W = 0.516
P/W = 0.498 C/W = 0.160
Vol./W³ = 0.268

PAVILION

1	41.00°	02-06-10-14-18-22-	Create PCP
		26-30-34-38-42-46-	
		50-54-58-62-66-70-	
		74-78-82-86-90-94	
2	90.00°	96-16-32-48-64-80	Set size
3	58.63°	96-16-32-48-64-80	Meet 2, 1

CROWN

Α	47.26°	96-16-32-48-64-80	Set girdle thickness
В	32.00°	04-12-20-28-36-44-	Meet A, 2
		52-60-68-76-84-92	
С	21.50°	96-16-32-48-64-80	Meet A, B
D	15.10°	96-16-32-48-64-80	Meet B, C
Е	0.00°	Table	Meet D estimate D

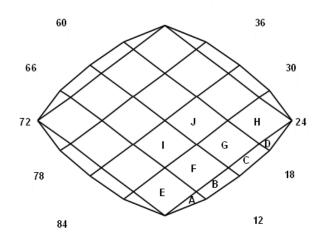
Section: O-11.1 A Girls Best Friend

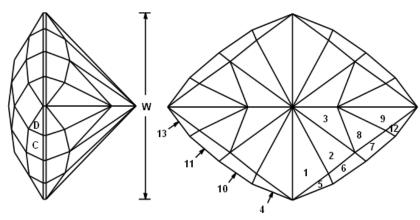
Any Coloured MM Corundum Material:

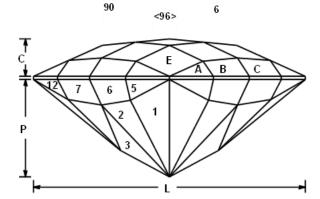
Facets: 68 + 16 girdles = 84 (Crown = 32 Pavilion = 36)

Meets: 68 (Crown = 37 Pavilion = 31)

54 42







A Girl's Best Friend

by Robert W Strickland, Crown by Fred Van Sant.

Angles for R.I. = 1.760

68 + 16 girdles = 84 facets

2-fold, mirror-image symmetry

96 index

L/W = 1.335

P/W = 0.478 C/W = 0.184

 $Vol./W^3 = 0.251$

P	Δ١	/I	П	0	N

1	44.29°	03-45-51-93	Form PCP
2	43.00°	08-40-56-88	Meet PCP
3	41.64°	10-38-58-86	Meet PCP
4	90.00°	06-42-54-90	Set width
5	59.62°	06-42-54-90	Meet 1,4, level girdle
6	60.13°	09-39-57-87	Meet 1, 2, 5
7	59.35°	11-37-59-85	Meet 2, 3, 6
8	42.99°	12-36-60-84	Meet 2, 3, 6, 7
9	41.37°	18-30-66-78	Meet 3, 8
10	90.00°	09-39-57-87	Level girdle
11	90.00°	11-37-59-85	Level girdle
12	58.36°	14-34-62-82	Meet 7, 8, 9,
13	90.00°	14-34-62-82	Level girdle

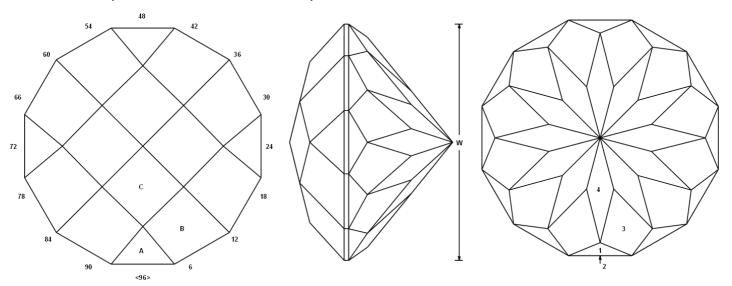
CROWN

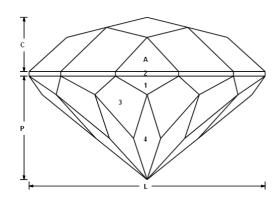
Δ	55.77°	06-42-54-90	Set girdle thickness
В	53.25°	09-39-57-87	Level girdle
C	52.17°	11-37-59-85	Level girdle
С	51.28°	14-34-62-82	Level girdle
Е	31.36°	96-48	Meet A, A at girdle
F	22.42°	07-41-55-89	Meet E, A, B
G	20.26°	13-35-61-83	Meet F, B, C
H	l 24.52°	24-72	Meet D, D at girdle, C, D, G
I	7.00°	96-48	Meet F, E, F
J	5.25°	24-72	Meet G, H, G, PCP

Section: I-11.2 12 Main Round Brilliant No 5
Material: Any Coloured MM Corundum

Facets: 52 + 12 girdles = 64 (Crown = 16 Pavilion = 36)

Meets: 46 (Crown = 21 Pavilion = 25)





12 Main Round Brilliant No 5

by Evan A Williams
Angles for R.I. = 1.760
52 + 12 girdles = 64 facets
4-fold radial symmetry
96 index
L/W = 1.000
P/W = 0.439 C/W = 0.229
Vol./W³ = 0.233

PAV	LION

1	55.00°	96-08-16-24-32-40-	Form TCP
		48-56-64-72-80-88	
2	90.00°	96-08-16-24-32-40-	Set size
		48-56-64-72-80-88	
3	42.00°	04-12-20-28-36-44-	Meet 1, 2
		52-60-68-76-84-92	
4	39.00°	96-08-16-24-32-40-	Meet 1,3 form PCP
		48-56-64-72-80-88	

CROWN

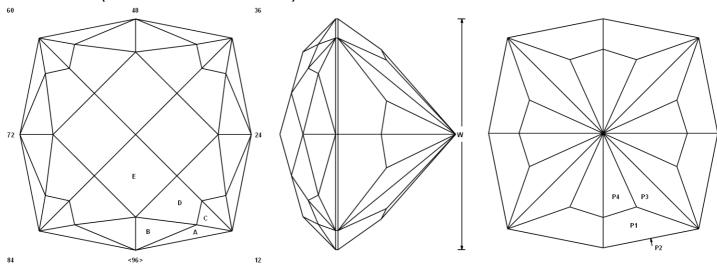
Α	42.00°	96-24-48-72	Set girdle thickness
В	35.00°	08-16-32-40-56-64-80-88	Meet A, 2
С	14.00°	96-24-48-72	Meet A, B form Apex

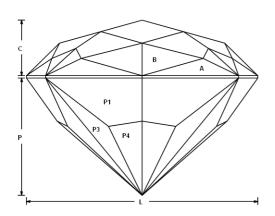
Section: N-11.3 Winter Rose

Material: Any Coloured Cubic Zirconia

Facets: 60 + 8 girdles = 68 (Crown = 36 Pavilion = 24)

Meets: 38 (Crown = 29 Pavilion = 9)





PAVILION

P1 55.00° 03-21-27-45-51-69-75-93

P2 90.00° 03-21-27-45-51-69-75-93

P3 41.00° 10-14-34-38-58-62-82-86

P4 41.50° 02-22-26-46-50-70-74-94

CROWN

A 53.00° 03-21-27-45-51-69-75-93

B 45.00° 02-22-26-4650-70-74-94-

C 33.00° 10-14-34-38-58-62-82-86

D 27.00° 06-18-30-42-54-66-78-90

E 15.42° 96-24-48-72

Winter Rose

by B. Jones

Angles for R.I. = 2.160

60 + 8 girdles = 68 facets

4-fold, mirror-image symmetry

96 index

L/W = 1.000

P/W = 0.508 C/W = 0.240

 $Vol./W^3 = 0.274$

Cut to TCP

Cut to size

Meet P1-P2 at girdle

Meet P3 at culet

Set girdle thickness

Meet A-P2

Meet A-P2

Meet A-C-B

Meet B-D